

# Die Changing Cart RW 500/RWA 500

manually movable, without and with integrated auxiliary drive, with safety docking station, max. load capacity 500 kg



### **Advantages**

- Time-saving die change
- Material gentle transport
- Precise positioning thanks to automatic docking station
- Version with battery-powered auxiliary drive
- Protection of dies from falling by inserted and secured front bar and side bars
- High safety thanks to docking hooks and lowerable ball bars
- Exact height adjustment by precision lowering
- Safe positioning of the cart with pedal parking brake
- 2 table sizes and 5 lifting ranges

### **Application**

Die changing carts RW/RWA500 facilitate the handling of medium-weight dies and enable dies weighing up to 500 kg to be safely transported in a way that saves effort and time.

Die changing cart RW 500 is moved manually; the RWA 500 versions also have a battery-powered auxiliary drive.

All cart types are specifically designed for pressing and punching dies as well as for injection and casting moulds.

### **Description**

Application example

Die changing cart RW 500 is moved manually; for added convenience, the RWA 500 version is equipped with a battery-powered auxiliary drive for easier transportation.

The changing table is equipped with ball inserts that make it easier to insert the dies manually. The height of the table can be adjusted via a hydraulic lifting column using a foot pedal.

### Safety devices

Insertable safety bars on the die changing table secure the die on all sides from falling during transport.

For transport, the centre of gravity of the load must be positioned in the centre of the cart and the lifting columns must be completely lowered.

During transport, the balls in the changing table are always lowered and the die is secured against slipping.

### Safety docking station

The docking hooks (2 pieces included in our delivery) for mounting on the changing or press bed (accessory) ensure precise locking of the die changing cart. Ball inserts are lifted by successful docking to the press bed. The die weight is supported entirely at the press bed.

# 1. Transport

- Lifting column extended
- Ball inserts lowered
- Die on table plate

# 2. Docking

- Lifting column lowered
- Ball inserts lifted
- Die on ball inserts

Version with safety docking station and ball table

### Version with auxiliary drive

All elements of the auxiliary drive are integrated in the front axle: the electric motor including gear, long-life batteries with high energy density and a power control for optimum control of the motor.



An integrated level compensation ensures an optimum contact pressure of the drive wheel on the hall floor.

A cover protects the drive against jolts and splash water. The high drive torque of the electric motor (17 Nm/20 daN) facilitates considerably the movement of the changing cart.

The ergonomic handle consists of two solid handles; speed and direction of the drive can be controlled by means of a rotary toggle on the right handle.

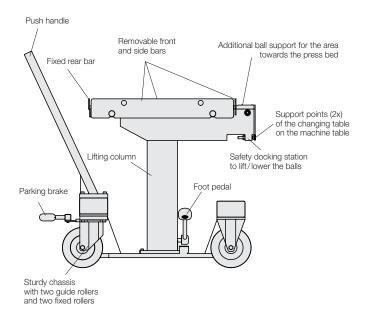


Application: die changing cart RW 500 with ball table on a Bruderer punching machine.



# Die changing cart RW 500

# Design



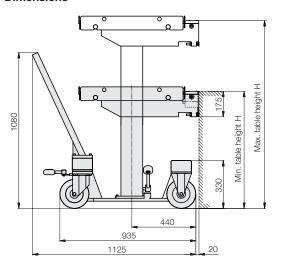
# Delivery:

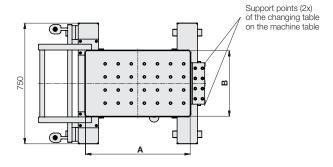
- Changing carts
- Changing table with ball casters
- Safety docking station
- Docking hooks (2 pcs.) for the press bed
- Insertable side and front bars
- Auxiliary drive can be retrofitted

Docking hooks (1 set = 2 pcs.) extra

Part no. 789130001

### **Dimensions**





### **Technical data**

Max. load capacity: 500 kg

Total stroke	[mm]	200	300	400	500	600	
Usable stroke	[mm]	140	240	340	440	540	
Min. table height H	[mm]	540	620	720	820	920	
Max. table height H	[mm]	680	860	1060	1260	1460	
Part no.							
Table size A×B 720×720	0	889130 <mark>100</mark>	889130 <mark>101</mark>	889130 <mark>102</mark>	889130 <mark>112</mark>	889130 <mark>113</mark>	
Table size A×B 720×450	0	889130 <mark>103</mark>	889130 <mark>104</mark>	889130 <mark>105</mark>	889130114	889130 <mark>115</mark>	

# Versions as per customer's request

- Individual dimensions of table size
- Individual ball spacing
- Height adaptor for adjusting the stroke range
- Widened lateral die guide
- Lateral separator plates, can be lowered

Please contact us.

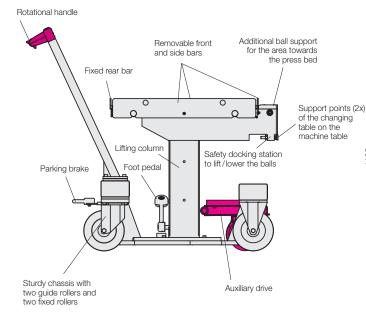
# Accessories

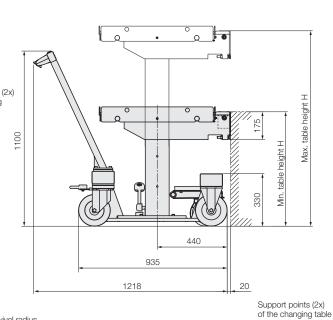
see page 4

# Die changing cart with auxiliary drive RWA 500

### Design

# **Dimensions**





### **Delivery:**

- · Changing cart with auxiliary drive
- Battery charger (Type S, Type S\_US or Q selectable)
- Changing table with ball casters
- Safety docking station
- Docking hooks (2 pcs.) for the press bed
- Insertable side and front bars

Docking hooks (1 set = 2 pcs.) extra

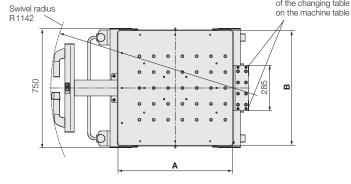
Part no. 789130001

# Accessories

see page 4

### **Technical data**

Max. load capacity: 500 kg



Total stroke [mm]		200	300	400	500	<b>600</b> 540	
Usable stroke [mm]		140	240	340	440		
Min. table height H	[mm]	540	620	720	820	920	
Max. table height H [mm]		680	860	1060	1260	1460	
Part no.							
Table size A×B 720 x 720		889130 <mark>106</mark> X	889130 <mark>107X</mark>	889130 <mark>108X</mark>	889130 <mark>116X</mark>	889130 <mark>117</mark> X	
Table size A×B 720 x 450		889130109X	889130110X	889130111X	889130118X	889130119X	

### **Battery charger**

The versions with auxiliary drive (RWA) are delivered with a battery charger. Choose from Type S, Type S\_US or Type Q. Both battery chargers can be ordered as an accessory (see page 4).

<b>Technical</b>	data	auxilian	, drive
rechnical	uata	auxillarv	/ arive

Running performance	[km]	2 with full load 5 with average load
Displacement speed	[km/h]	2 forward 1 backward
Charging time (approx. 90 %)	[h]	1.5 to 3 (depending on the battery charger)
Battery		24 V DC, Ni-MH, 140 Wh (6 Ah)

# Versions as per customer's request

- Individual dimensions of table size
- Individual ball spacing
- Height adaptor for adjusting the stroke range
- Widened lateral die guide
- Lateral separator plates, can be lowered

Please contact us.

Battery charger selection \_

= **S** 

 $= \mathbf{Q}$ 

= S\_US

Standard 1.8 A

Quick 4.0 A

US version 1.8 A

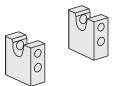
# Accessories • Optional Equipment upon request

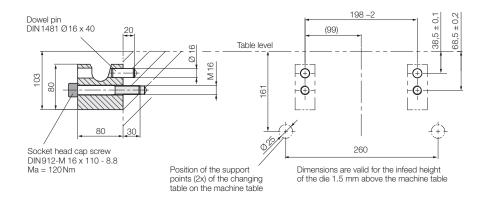
### **Docking hooks**

Docking hooks ensure precise locking of the die changing cart on the press bed. The ball bars are lifted by successfully docking both hooks, allowing the die to slide onto the machine table with minimal resistance.

(1 set = 2 pcs.)

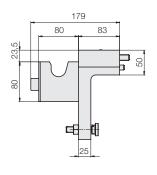
### Part no. 789130001

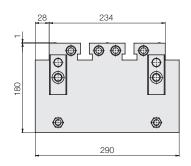


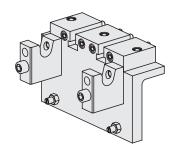


# Adaptor plate with docking hooks

### Part no. 789130012









Docking hook screwed to a modified adapter plate

### **Battery chargers**

# Type S = Standard 1.8 A

100...230 V AC, 50 / 60 Hz Charging time 3 h (approx. 90 %) two-piece with small device plug coupling C7 incl. mains cable on plug type C

Part no. 789130013

# Type Q = Quick battery charger 4.0 A

230 V AC, 50/60 Hz Charging time 1.5 h (approx. 90 %) one-piece, permanently wired to mains cable with plug type C

Part no. 789130015

### Type S\_US = US version 1.8 A

120 V/60 Hz alternating current

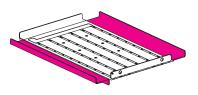
two-part with small device plug coupling C7 incl. mains cable on plug type A

Part no. 789130056

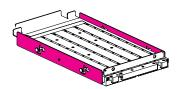
# Optional equipment for the changing table

(upon request)

• Widened lateral die guide



• Lateral separator plates, can be lowered



# Without figure:

- Individual dimensions of table size
- Individual ball spacing
- Height adaptor for adjusting the stroke range

2-25 US - page 4